


Partial Insertion Magstripe Reader

Features

- USB 1.0/2.0 12Mb/s interface
- · Windows and Linux drivers available
- StatGuard[™] static protection
- Front and rear card detects
- Reads multiple tracks
- Open slot architecture
- Illuminated entry slot
- Full Color R/G/B
- Translucent bezel and clear body
- Easily customized
- Lifetime head warranty available



Model PI 65C-120-USB-RGB w XS1010 bezel

Specifications

Interface: USB 1.0/2.0 high speed 12Mb/s Read Direction: Insertion and/or withdrawal TTracks: 65% of both ISO tracks 1 and 2

Read Speed: 3ips - 45ips Card Thickness: 10mils - 45mils Connector: Series 'B' receptical

Dimensions: Length: 3.5in. Width: 4.0in. Height: 1.4in. approx.

MTBF: Electronics: 100,000 hours Head Life: 500,000 minimum

Operating Temp.: 0°C - 50°C Storage Temp.: -20°C - 70°C

Operating Humidity: 8%-95% Storage Humidity: 5% -95%



Model PI65-120-USB-RGB

Model PI65-120-USB-RGB is а partial insertion magnetic stripe card reader with a USB interface. The unit is designed to read tracks one and two of F2/F encoded data. The encoded data can be read on insertion, withdrawal, or both. Direct optical front and rear card detects are standard. For use with transparent cards, mechanical front and rear card detects are available.

Unique Features

The reader uses an inventive ball and optical combination for front and rear card detects (option). This feature allows the reader to operate normally when translucent cards are used. Punched cards are impossible to snag.

The reader's card slot is illuminated with super bright LEDs for easy identification in dimly lit lo-cations such as casinos, arcades, bars, and night clubs. The reader's LEDs can be flashed on and off to alert the card holder.

Antistatic features are used to insure the uninterrupted operation of the reader in environments where static discharge can be problematic.

Open back architecture allows for coins and other unwanted debris to easily be pushed out the rear of the unit.

Pin Assignment

Pin No.	USB
1	$V_{\scriptscriptstyle Bus}$
2	D-
3	D+
4	GND
Shell	Shield

Power Requirements

Voltage: 4.35 - 5.25V

Current

Reader: Suspend 200uA max.

Lamp: 40mA typ.

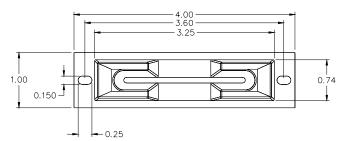
Status LEDs

PWR -Reader is activated

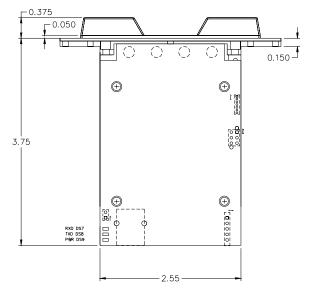
Receiving host commands RXD -

Transferring data TXD -

Dimensions



Bezel XS1010



PI Reader Module